# The role of Renewable Energy in the Global Climate Change Agenda



Mariano Gonzalez Serrano World Bank

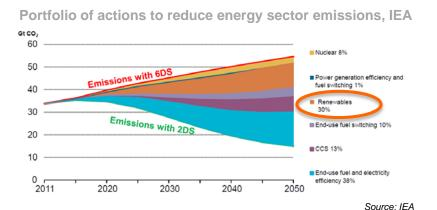
April 28, 2017

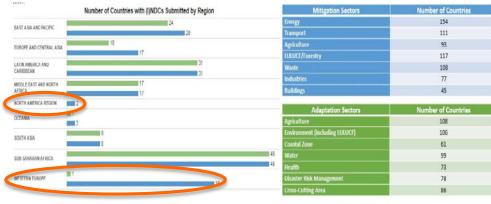
## RE is key to achieve global targets on GHG emission reduction

#### RE is key to achieve global targets on GHG emission reduction

#### And countries have shown commitment to support RE...

**Energy Sector INDC Summary, WB** 





Source: The NDC Platform, WB

## But requires massive private sector investment

Figure 1.15 Growth in investment needs in low-carbon power generation technologies and energy efficiency in the 450 Scenario

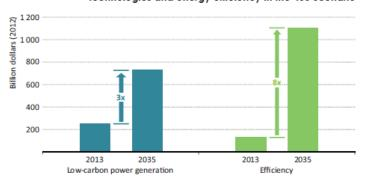




Table 1.6 ▷ Cumulative investment in energy supply and energy efficiency in the 450 Scenario, 2014-2035 (\$2012 billion)

	Oil	Gas	Coal	Power	Biofuels	Total supply	Efficiency
OECD	3 840	2 801	167	7 608	467	14 883	6 807
Americas	3 113	1 703	76	3 467	304	8 664	2 377
United States	1 903	1 261	65	2 968	270	6 468	1 930
Europe	581	716	18	2 838	137	4 291	3 325
Asia Oceania	146	382	72	1 303	26	1 928	1 105
Japan	29	39	2	749	7	827	692
Non-OECD	6 962	4 578	475	11 649	345	24 010	6 214
E. Europe/Eurasia	1 185	1 276	55	1 156	7	3 678	694
Russia	676	737	34	665	0	2 112	373
Asia	1 394	1 557	363	7 994	151	11 459	3 837
China	828	654	283	4 361	93	6 218	2 526
India	244	209	52	2 003	13	2 521	660
Southeast Asia	282	496	22	1 010	45	1 855	490
Middle East	1 523	548	1	690	0	2 762	365
Africa	1 151	763	33	901	5	2 853	481
Latin America	1 709	435	23	909	182	3 258	837
Brazil	1 108	128	1	521	161	1 919	457
Inter-regional transport	260	78	48	n.a.	109	495	510
World	11 062	7 457	690	19 258	920	39 387	13 531
European Union	358	453	16	2 566	136	3 528	2 998

## Global overlook of regulatory framework for RE





15%

Tradeable certificates if Renewable

Energy mandate exists

43%

Renewable Energy incentive cost passed

through to final consumer

Source: RISE –Regulatory Indicators for Sustainable Energy –

63%

Public financial statement

for generation utility

65%

Public financial statement

for transmission utility

The first global policy scorecard of its kind, representing 96% of the world population and grading 111 countries in three areas: energy access, energy efficiency and renewable energy

48%

Publicly available bill collection rate

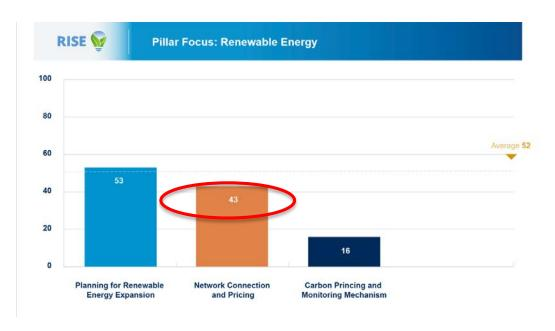
chanism to back utility pays

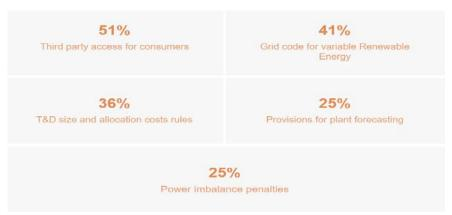
62%

Public financial statement

for retail sales utility

## Global overlook of regulatory framework for RE







Carbon pricing mechanism exists



Source: RISE –Regulatory Indicators for Sustainable Energy –

The first global policy scorecard of its kind, representing 96% of the world population and grading 111 countries in three areas: energy access, energy efficiency and renewable energy

21%